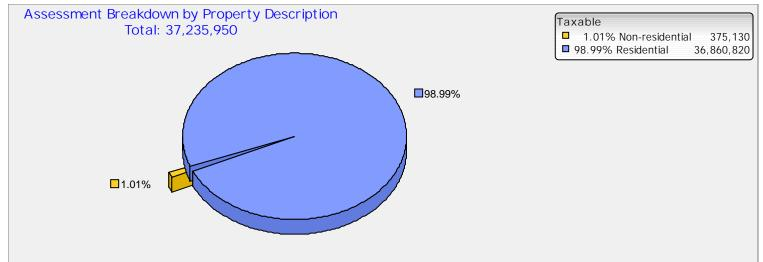
### Summer Village of Sandy Beach

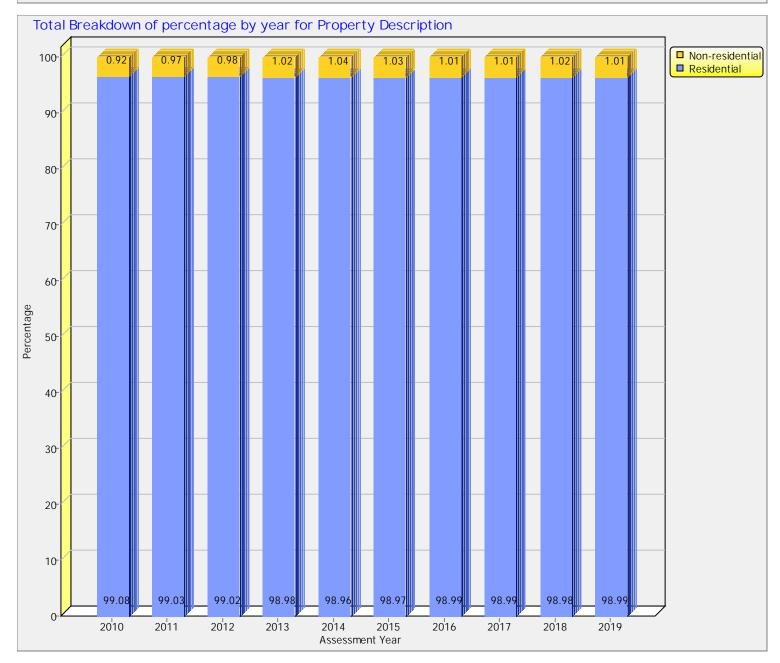
# Assessment Summary

Municipa	l Assessment

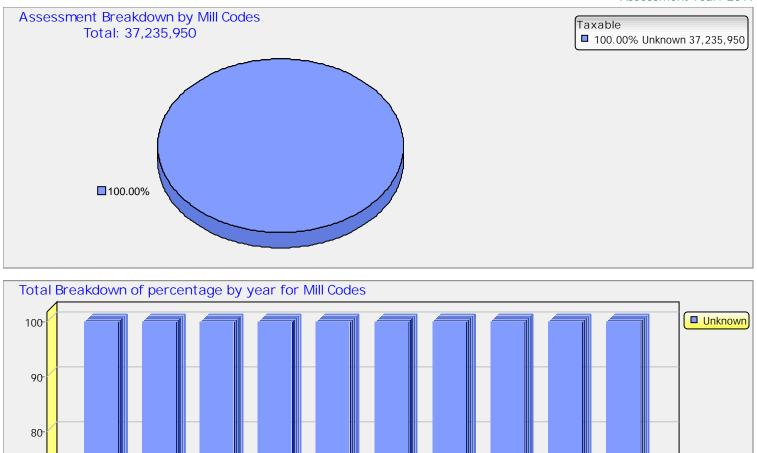
Code Description	Alt Code						
	<u>Alt.Code</u>	<u>Records</u>	<u>Status</u>	<u>Land</u>	<u>Impr.</u>	<u>Other</u>	<u>Total</u>
300 Vacant Res	T2 1 R1	49	Т	1,455,980	0	0	1,455,980
310 Single Family Res	T2 1 R0	273	Т	11,767,360	23,637,480	0	35,404,840
500 Vacant Commercial	T1 1 C1	2	Т	62,000	0	0	62,000
510 Improved Commercial	T1 1 C0	4	Т	93,570	219,560	0	313,130
	Taxable Total:	328		13,378,910	23,857,040	0	37,235,950
	Sub Total:	328		13,378,910	23,857,040	0	37,235,950
Code Description	Alt.Code	Records	<u>Status</u>	<u>Land</u>	<u>Impr.</u>	<u>Other</u>	<u>Total</u>
900 Municipal Owned - Res Zoned	E 1 R0 20	2	Е	156,350	30,620	0	186,970
901 Municipal Owned - Com Zoned	E 1 CO 20	1	Е	57,700	185,210	0	242,910
902 Municipal Owned - Ind Zoned	E 1 M0 20	1	Е	81,280	44,460	0	125,740
903 Municipal Owned - Public Use	E 1 P1 20	23	Е	761,430	0	0	761,430
908 Municipal Owned Vacant Residential	E 1 R1 20	1	Е	11,690	0	0	11,690
980 Non-Profit Organization	E 1 R0	1	E	73,340	311,970	0	385,310
	Exempt Total:	29		1,141,790	572,260	0	1,714,050
For Municipal Assessment:		357		14,520,700	24,429,300	0	38,950,000
Grand Totals							
	Taxable Total:	328		13,378,910	23,857,040	0	37,235,950
	Exempt Total:	29		1,141,790	572,260	0	1,714,050
F	Parcels: 355	357		14,520,700	24,429,300	0	38,950,000

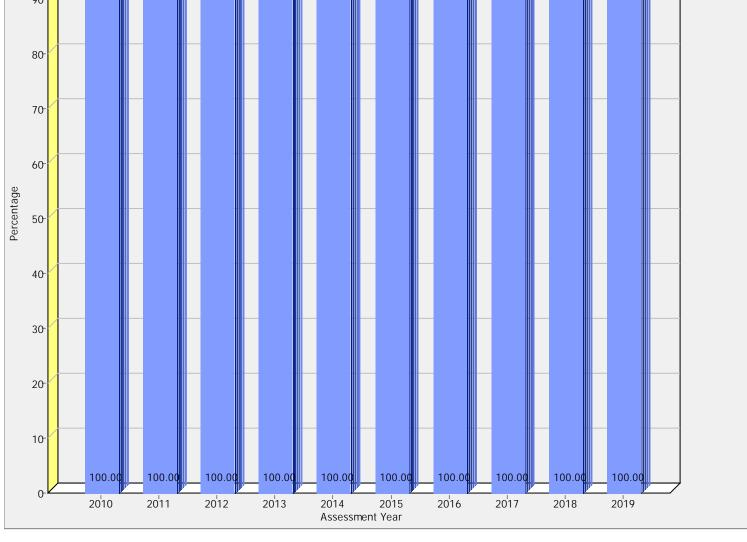
## Assessment Summary





## Assessment Summary





### Summer Village of Sandy Beach

## Assessment Summary

